


POSITION YOURSELF AT THE CHILD'S LEVEL

I am down at the child's level and we are face-to-face while talking



SPEAK SLOWLY

I speak slowly when talking to the child



OFFER A CHOICE OF ANSWERS

When the child does not use the correct word or does not answer a question correctly, offer the child a choice.




SAY THE BEGINNING OF THE WORD

When the child is looking for a word, help him/her by saying the beginning of the word.



Help the child develop his/her language skills




DESCRIBE YOUR ACTIONS

Describe yours and your child's actions out loud.

You're THHHH-irsty? What would you like to drink? I'm firsty!

REPHRASE. YOU ARE A MODEL

When the child makes a mistake, rephrase the sentence using the correct words. It is not necessary for the child to repeat the corrected version. Hearing it is enough.



EXPAND THE CHILD'S SENTENCES

Add a word or more to expand the child's utterance to make a sentence.



Original project by PRIORITÉ ENFANTS LOTBINIÈRE.

Inspired by Hanen Programs: It takes two to talko and You make the difference® Illustration & design:

Irène Lumineau



IMPROVE COMMUNICATION BY FOLLOWING YOUR CHILD'S INTERESTS

I am listening and observing the child so I can follow his/her interests.